
Q1 What school do you currently attend?

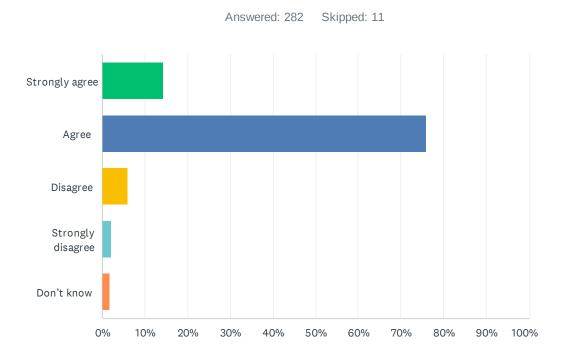
Answered: 293 Skipped: 0

2024-25 EIPS Annual Feedback Survey: For Students



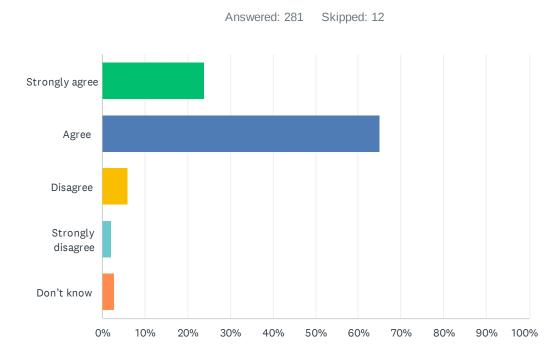
2024-25 EIPS Annual Feedback Survey: For Students

ANSWER CHOICES	RESPONSES	
Ardrossan Junior Senior High	0.00%	0
Bev Facey Community High	0.00%	0
Clover Bar Junior High	0.00%	0
F.R. Haythorne Junior High	0.00%	0
Fort Saskatchewan Christian	0.00%	0
Fort Saskatchewan High	0.00%	0
Fultonvale Elementary Junior High	0.00%	0
Lakeland Ridge	0.00%	0
Lamont High	0.00%	0
Next Step Fort Saskatchewan	0.00%	0
Next Step Sherwood Park	0.00%	0
Next Step Vegreville	0.00%	0
Rudolph Hennig Junior High	0.00%	0
Salisbury Composite High	100.00%	293
Sherwood Heights Junior High	0.00%	0
SouthPointe School	0.00%	0
Strathcona Christian Academy Secondary	0.00%	0
Vegreville Composite High	0.00%	0
TOTAL		293



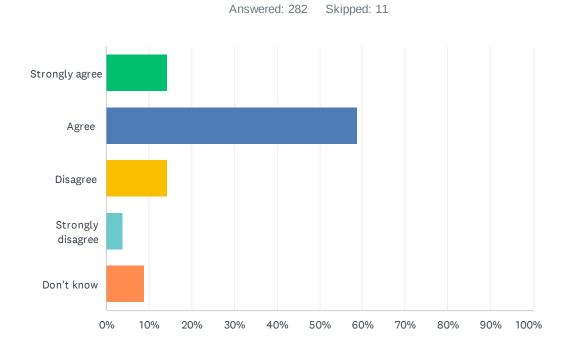
Q2 At school, my individual learning needs are met.

ANSWER CHOICES	RESPONSES	
Strongly agree	14.18%	40
Agree	75.89%	214
Disagree	6.03%	17
Strongly disagree	2.13%	6
Don't know	1.77%	5
TOTAL		282



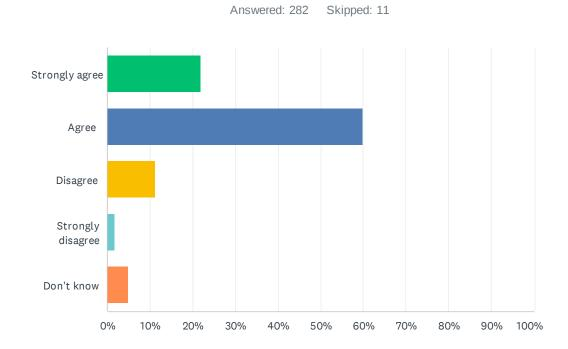
Q3 At school, I'm encouraged to do my best.

ANSWER CHOICES	RESPONSES	
Strongly agree	23.84%	67
Agree	65.12%	183
Disagree	6.05%	17
Strongly disagree	2.14%	6
Don't know	2.85%	8
TOTAL		281



Q4 I'm demonstrating growth in literacy.

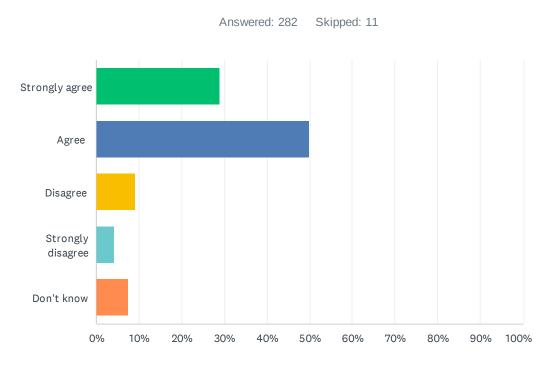
ANSWER CHOICES	RESPONSES	
Strongly agree	14.18%	40
Agree	58.87%	166
Disagree	14.18%	40
Strongly disagree	3.90%	11
Don't know	8.87%	25
TOTAL		282



Q5 I'm demonstrating growth in numeracy.

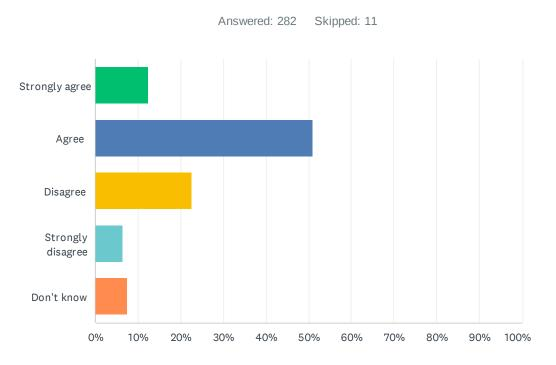
ANSWER CHOICES	RESPONSES
Strongly agree	21.99% 62
Agree	59.93% 169
Disagree	11.35% 32
Strongly disagree	1.77% 5
Don't know	4.96% 14
TOTAL	282

Q6 I have an understanding of First Nations, Métis and Inuit culture and history.



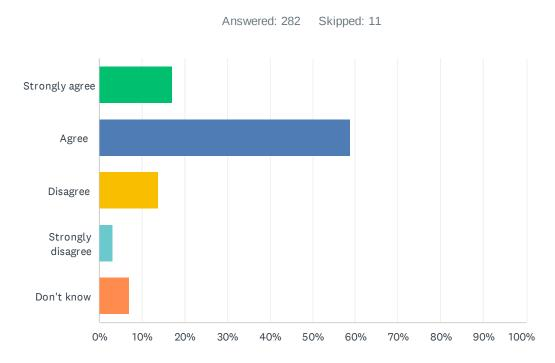
ANSWER CHOICES	RESPONSES	
Strongly agree	29.08%	82
Agree	50.00%	141
Disagree	9.22%	26
Strongly disagree	4.26%	12
Don't know	7.45%	21
TOTAL		282

Q7 I'm learning the knowledge, skills and attitudes necessary to be successful in life.



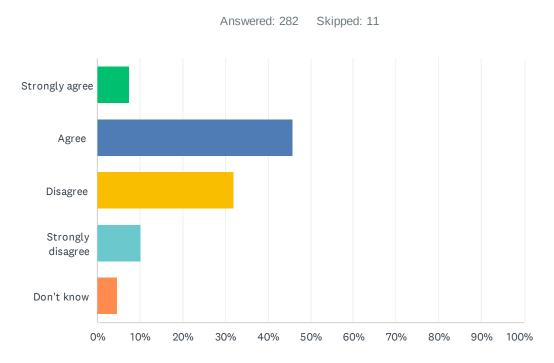
ANSWER CHOICES	RESPONSES	
Strongly agree	12.41%	35
Agree	51.06%	144
Disagree	22.70%	64
Strongly disagree	6.38%	18
Don't know	7.45%	21
TOTAL	2	282

Q8 I feel supported by my school as I prepare for life beyond high school.



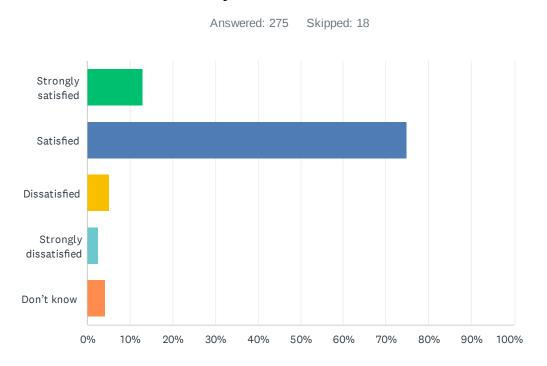
ANSWER CHOICES	RESPONSES
Strongly agree	17.02% 48
Agree	58.87% 166
Disagree	13.83% 39
Strongly disagree	3.19% 9
Don't know	7.09% 20
TOTAL	282

Q9 I find my school work interesting and am engaged in my learning.



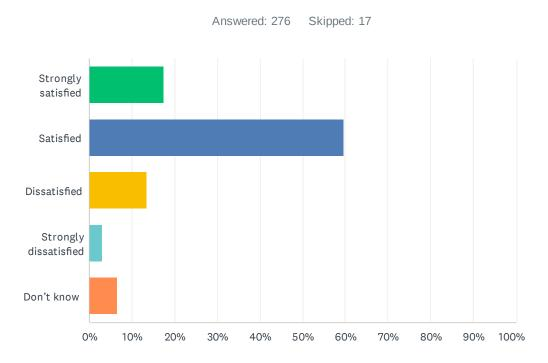
ANSWER CHOICES	RESPONSES	
Strongly agree	7.45%	21
Agree	45.74%	129
Disagree	31.91%	90
Strongly disagree	10.28%	29
Don't know	4.61%	13
TOTAL		282

Q10 How satisfied are you with the quality of education you're receiving at your school?

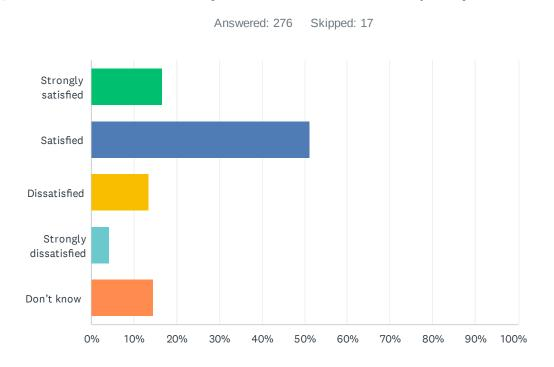


ANSWER CHOICES	RESPONSES
Strongly satisfied	13.09% 36
Satisfied	74.91% 206
Dissatisfied	5.09% 14
Strongly dissatisfied	2.55% 7
Don't know	4.36% 12
TOTAL	275

Q11 How satisfied are you with the quality of teaching you're receiving?



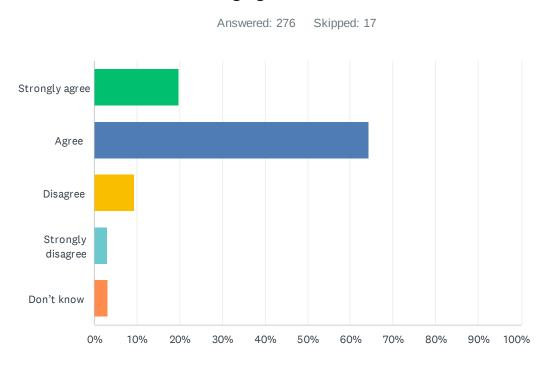
ANSWER CHOICES	RESPONSES
Strongly satisfied	17.39% 48
Satisfied	59.78% 165
Dissatisfied	13.41% 37
Strongly dissatisfied	2.90% 8
Don't know	6.52% 18
TOTAL	276



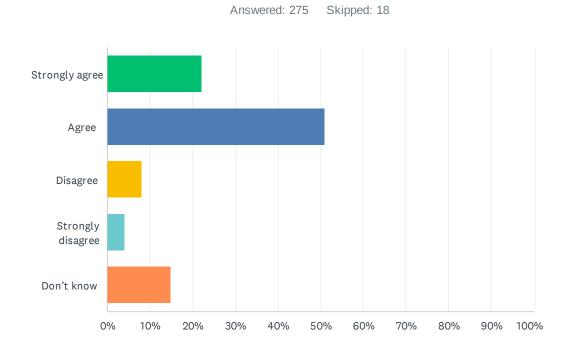
Q12 How satisfied are you with the leadership at your school?

ANSWER CHOICES	RESPONSES	
Strongly satisfied	16.67% 4	16
Satisfied	51.09% 14	1
Dissatisfied	13.41% 3	37
Strongly dissatisfied	4.35% 1	2
Don't know	14.49% 4	10
TOTAL	27	6

Q13 My school encourages students to be responsible, respectful and engaged citizens.



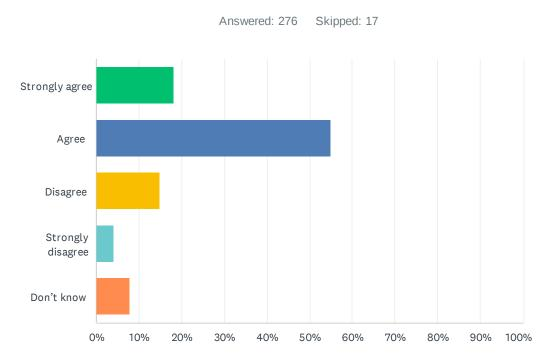
ANSWER CHOICES	RESPONSES	
Strongly agree	19.93%	55
Agree	64.49%	178
Disagree	9.42%	26
Strongly disagree	2.90%	8
Don't know	3.26%	9
TOTAL		276



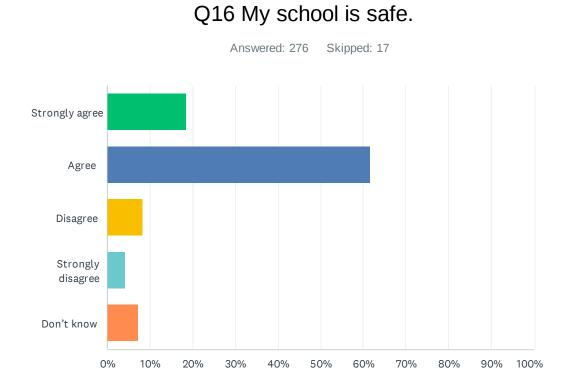
Q14 The staff at my school care about me.

ANSWER CHOICES	RESPONSES
Strongly agree	22.18% 61
Agree	50.91% 140
Disagree	8.00% 22
Strongly disagree	4.00% 11
Don't know	14.91% 41
TOTAL	275

Q15 My school expects students to behave responsibly, and if not, they're dealt with fairly.

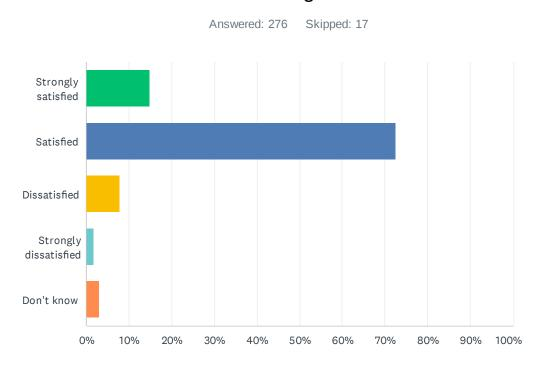


ANSWER CHOICES	RESPONSES	
Strongly agree	18.12%	50
Agree	55.07%	152
Disagree	14.86%	41
Strongly disagree	3.99%	11
Don't know	7.97%	22
TOTAL		276



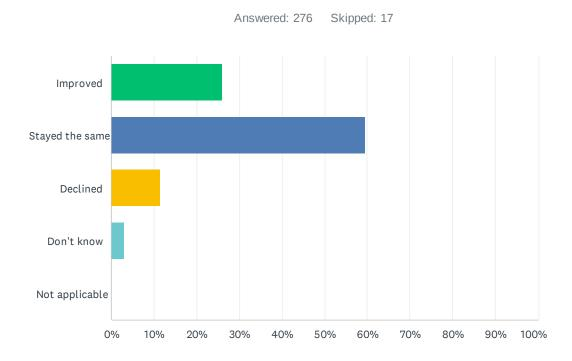
ANSWER CHOICES	RESPONSES
Strongly agree	18.48% 51
Agree	61.59% 170
Disagree	8.33% 23
Strongly disagree	4.35% 12
Don't know	7.25% 20
TOTAL	276

Q17 How satisfied are you with the resources available to support your learning?



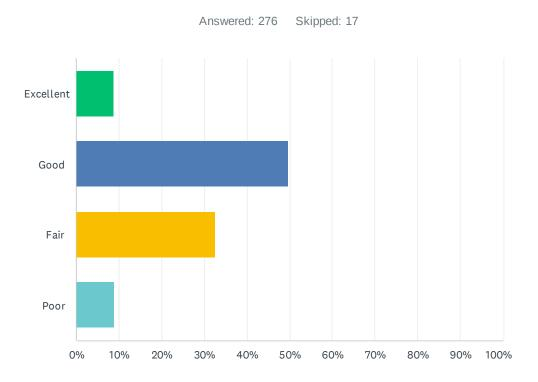
ANSWER CHOICES	RESPONSES	
Strongly satisfied	14.86%	41
Satisfied	72.46%	200
Dissatisfied	7.97%	22
Strongly dissatisfied	1.81%	5
Don't know	2.90%	8
TOTAL		276

Q18 In your opinion, has the quality of education you've experienced improved, stayed the same or declined in the past three years?



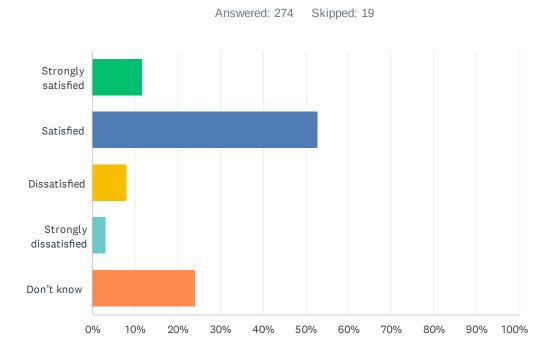
ANSWER CHOICES	RESPONSES	
Improved	26.09%	72
Stayed the same	59.42%	164
Declined	11.59%	32
Don't know	2.90%	8
Not applicable	0.00%	0
TOTAL		276

Q19 How do you rate the physical condition of your school?



ANSWER CHOICES	RESPONSES
Excellent	8.70% 24
Good	49.64% 137
Fair	32.61% 90
Poor	9.06% 25
TOTAL	276

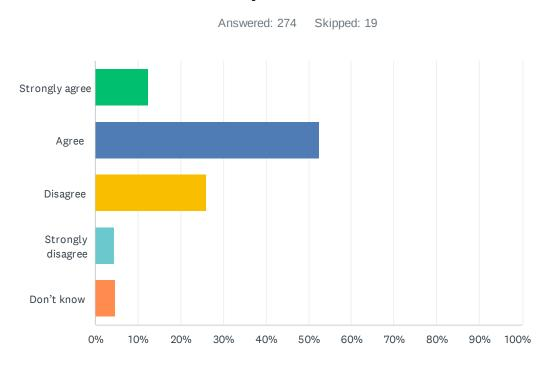
Q20 How satisfied are you with the opportunities provided for your parents and caregivers to be involved in your education?Refer to the EIPS Parent Engagement overview for examples of involvement and engagement opportunities that help support student success.



ANSWER CHOICES	RESPONSES	
Strongly satisfied	11.68%	32
Satisfied	52.92%	145
Dissatisfied	8.03%	22
Strongly dissatisfied	3.28%	9
Don't know	24.09%	66
TOTAL		274

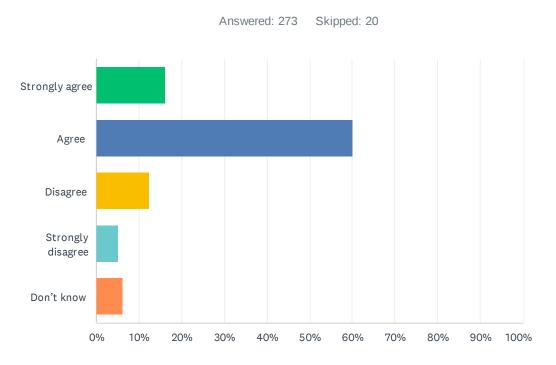
22/28

Q21 Teachers keep me informed about my progress and achievement in my courses.



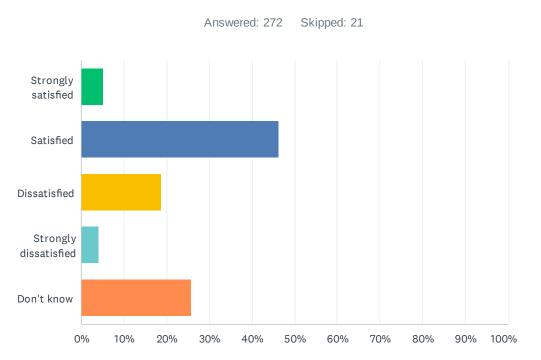
ANSWER CHOICES	RESPONSES	
Strongly agree	12.41%	34
Agree	52.55%	144
Disagree	25.91%	71
Strongly disagree	4.38%	12
Don't know	4.74%	13
TOTAL		274

Q22 I can openly and honestly communicate with teachers, staff and students at my school.



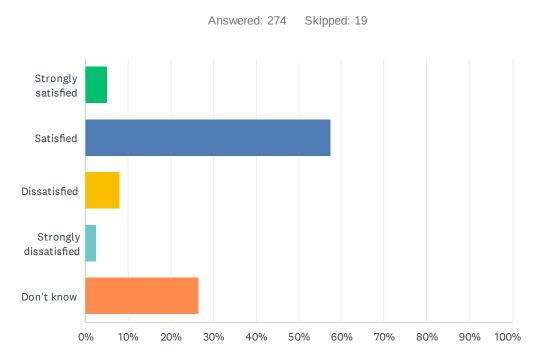
ANSWER CHOICES	RESPONSES	
Strongly agree	16.12%	44
Agree	60.07%	164
Disagree	12.45%	34
Strongly disagree	5.13%	14
Don't know	6.23%	17
TOTAL		273

Q23 How satisfied are you with the Division's commitment to engaging stakeholders—including students—about matters that affect decisionmaking and public education?Refer to the list of recent public engagement efforts throughout EIPS for examples of involvement and engagement opportunities.



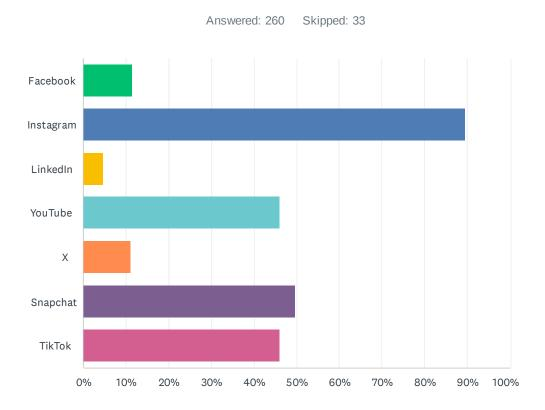
ANSWER CHOICES	RESPONSES	
Strongly satisfied	5.15%	14
Satisfied	46.32%	126
Dissatisfied	18.75%	51
Strongly dissatisfied	4.04%	11
Don't know	25.74%	70
TOTAL		272

Q24 How satisfied are you with the Division's commitment to advocating for public education?Refer to the Board Advocacy page for examples of ongoing advocacy work of the Board of Trustees.

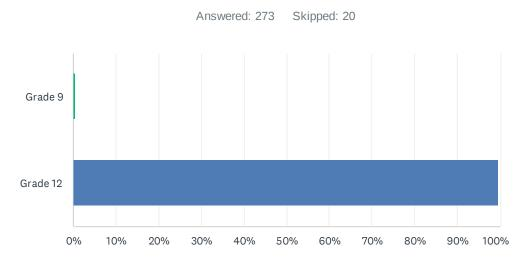


ANSWER CHOICES	RESPONSES
Strongly satisfied	5.11% 14
Satisfied	57.66% 158
Dissatisfied	8.03% 22
Strongly dissatisfied	2.55% 7
Don't know	26.64% 73
TOTAL	274

Q25 The Division and schools often share news and information on social media. Which of the following social media platforms do you use? Check all that apply.



ANSWER CHOICES	RESPONSES	
Facebook	11.54%	30
Instagram	89.62%	233
LinkedIn	4.62%	12
YouTube	46.15%	120
x	11.15%	29
Snapchat	49.62%	129
TikTok	46.15%	120
Total Respondents: 260		



Q26 What grade are you currently in?

ANSWER CHOICES	RESPONSES	
Grade 9	0.37%	1
Grade 12	99.63%	272
TOTAL		273